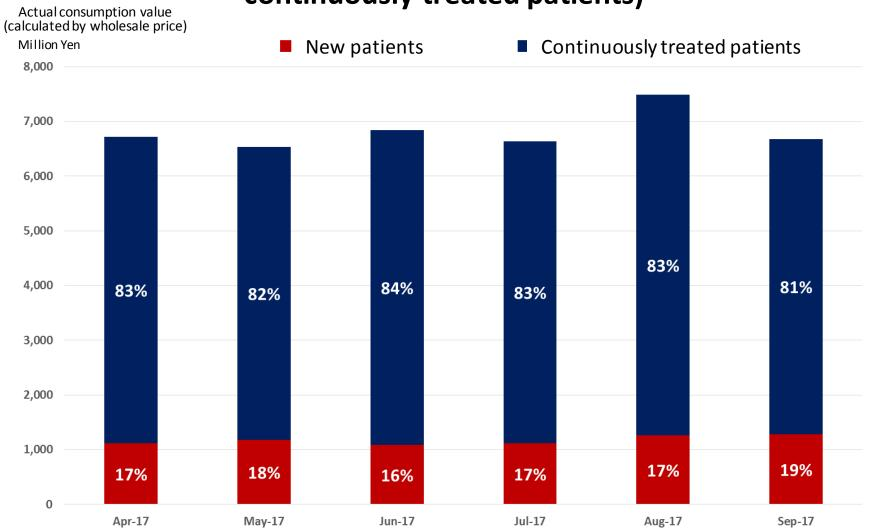
# **Trend of Opdivo**

November 7, 2017

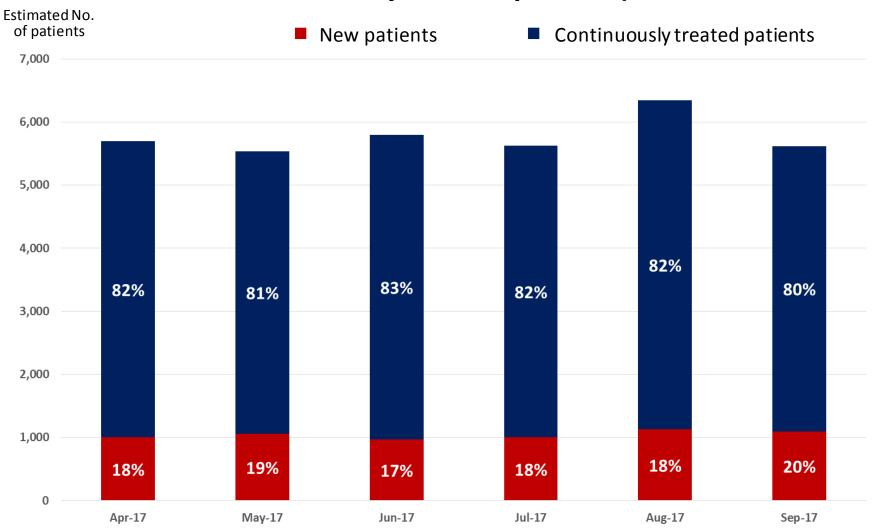
### **Value**

# Composition ratio of Opdivo (New patients and continuously treated patients)



#### No. of patients

# Composition ratio of Opdivo (New patients and continuously treated patients)



## Average treatment period of Opdivo by each cancer

Estimated treatment period

The following average treatment period of each cancer is estimated from the PFS Kaplan-Meier curves by treatment line during the clinical development.

Melanoma : 5 months

Lung cancer : 4.5 months

Renal cancer : 9.5 months

Hodgkin lymphoma: 18 months

Head & neck cancer : About 4.5 months

Average treatment period of Opdivo in lung cancer from DPC receipt data

Subjects: Patients started treatment within 3 months immediately after approval for lung

cancer

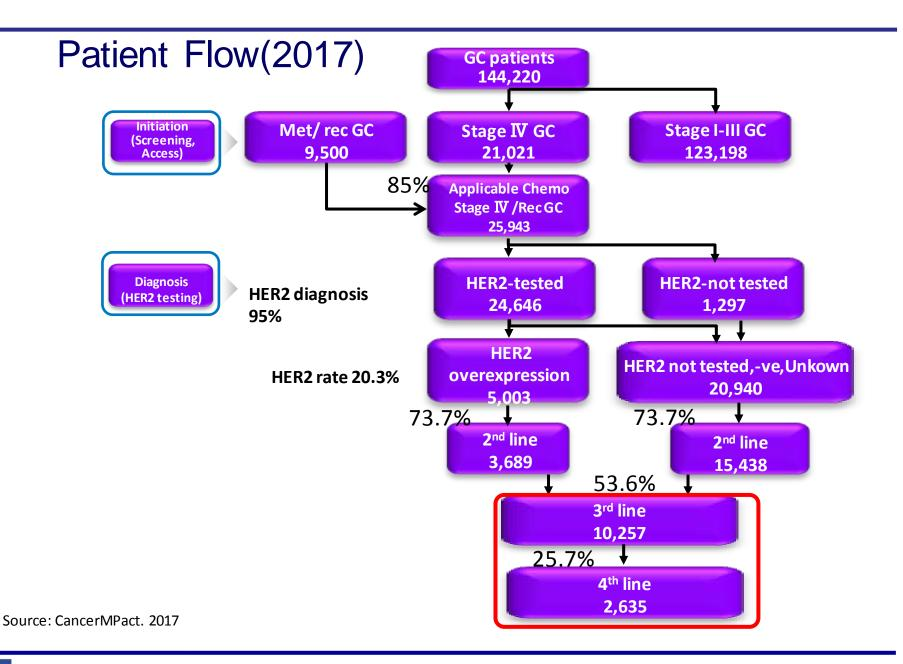
Average treatment period: 2ndL 5 months

3rdL 3 months

Note: It is anticipated that the average treatment period will be further prolonged along the time, because patients currently under the treatment is included among them.

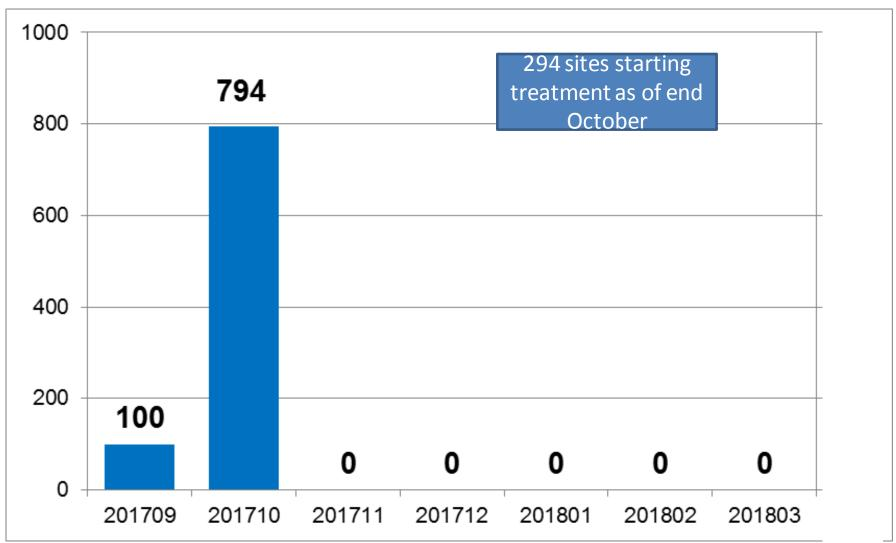


## **Gastric Cancer**



## No. of GC patients with Opdivo prescription

### Person (s)



## Positioning status of Opdivo by Doctors

