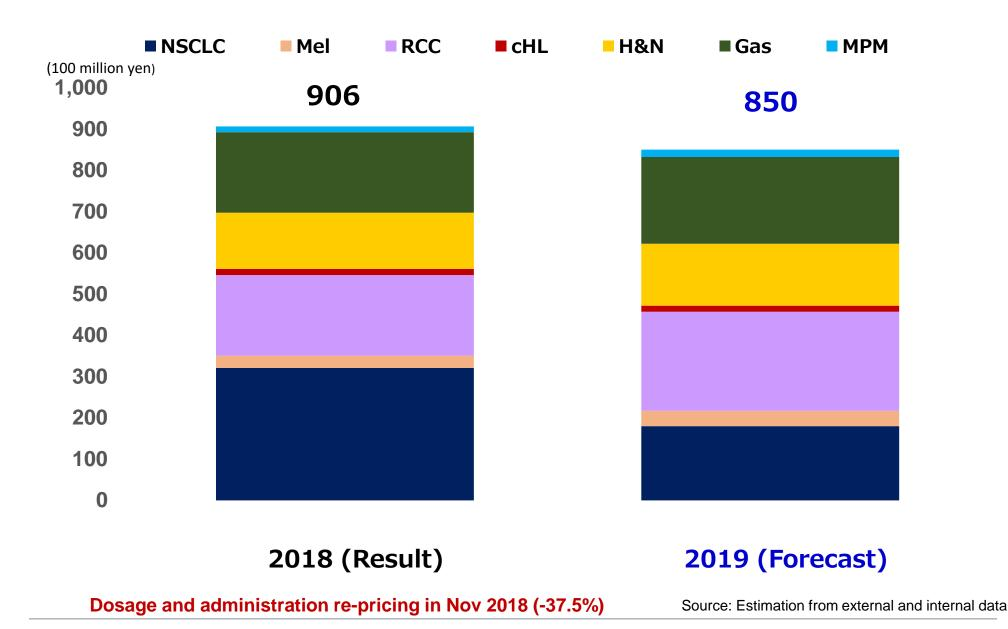
Trend of Opdivo

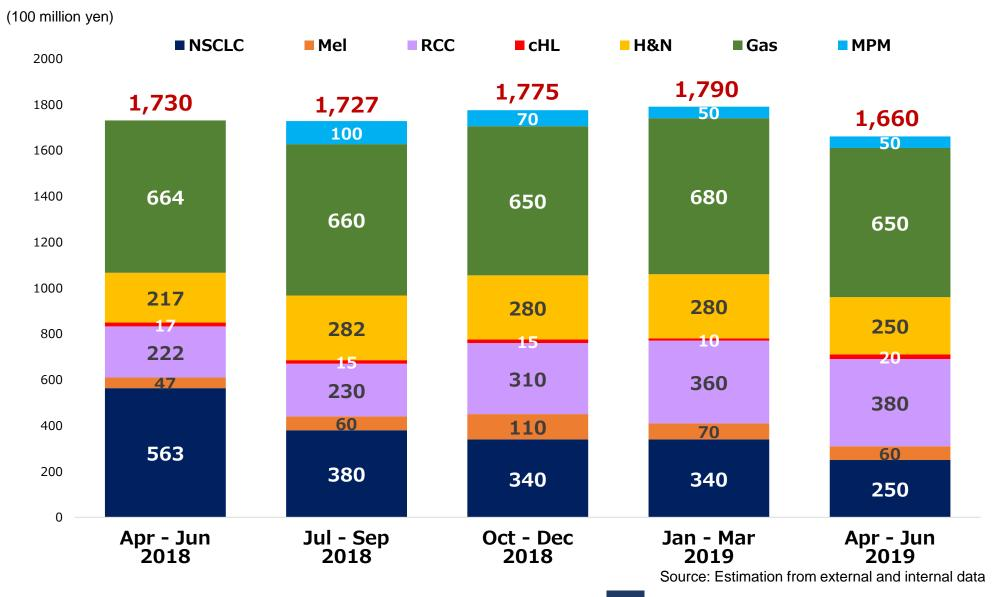
August 1, 2019



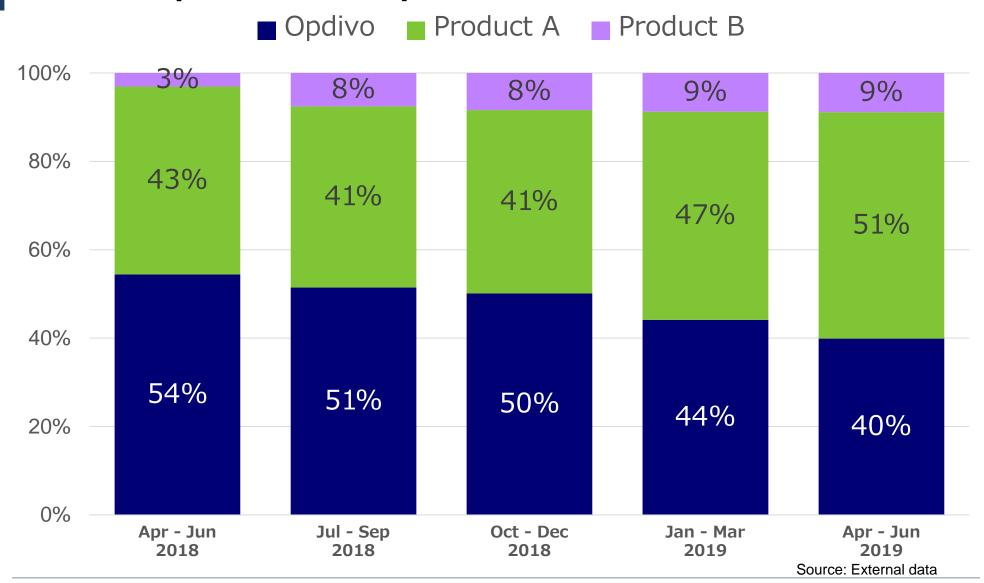
Sales of Opdivo by Each Cancer (Estimation)



Number of Patients Newly Prescribed with Opdivo by Each Cancer (Estimation)



Sales Ratio of I-O Products in All Types of Cancer (Estimation)



Average Treatment Period of Opdivo in Each Cancer

Estimated treatment period

Average treatment period of each cancer is estimated based on Kaplan-Meier curves for PFS of each treatment line by each cancer at the clinical development stages.

Melanoma : 5.0 months
Lung cancer : 4.5 months
RCC (2nd line) : 9.5 months
Hodgkin lymphoma : 18.0 months
H&N cancer : 4.5 months
Gastric cancer : 3.0 months
MPM : 4.3 months

RCC (1st line) : 9.9 months (Not reach median value)

Average treatment period of Opdivo for lung cancer based on DPC data

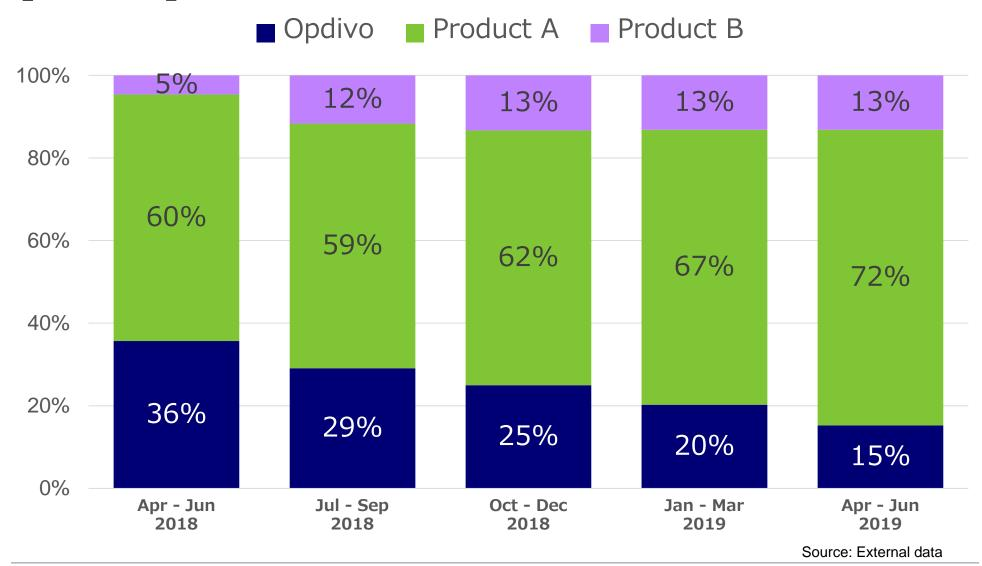
Subjects: Patients who started the treatment by December 2017

Average treatment period 2nd line : 5.0 months

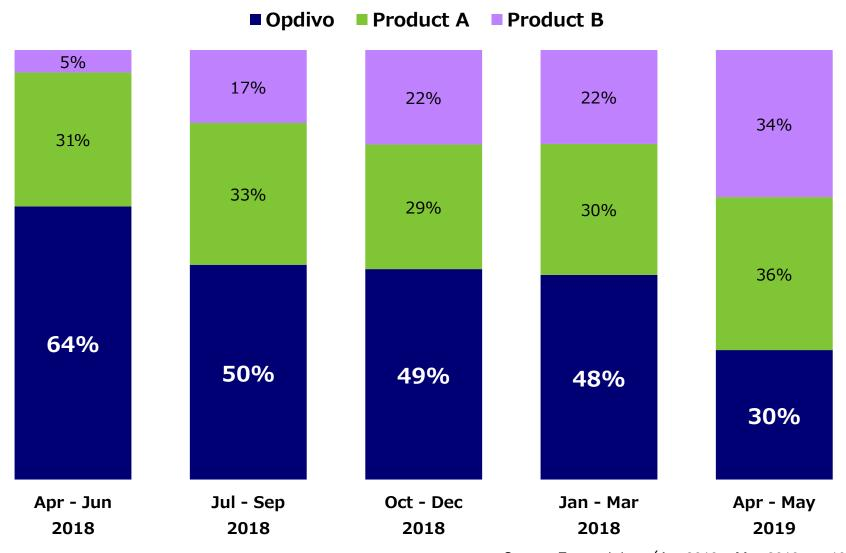
3rd line: 3.0 months

Note: As patients currently under treatment are included, it is anticipated that the period will be further prolonged as time proceeds.

Sales Ratio of I-O Products (Estimation) [NSCLC]

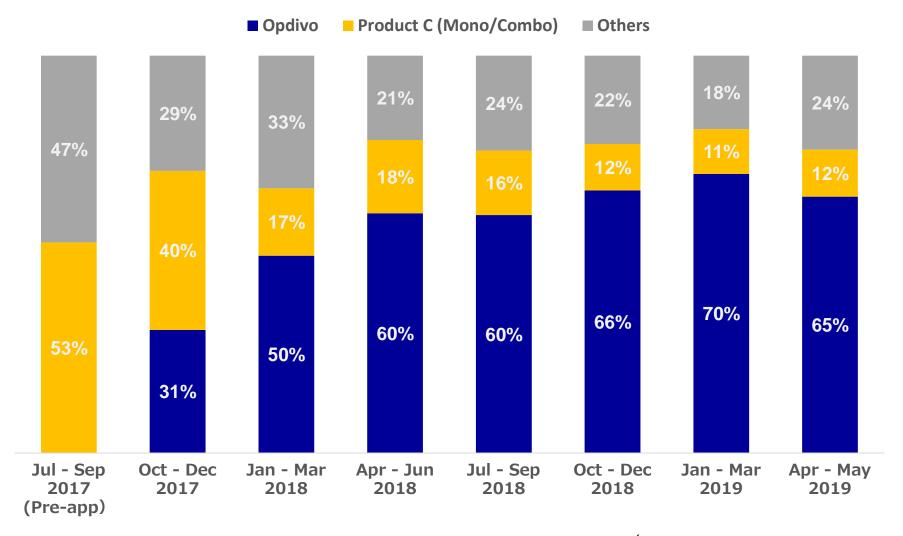


Prescription Ratio of I-O Products Starting Treatment for 2nd Line NSCLC (Estimation)



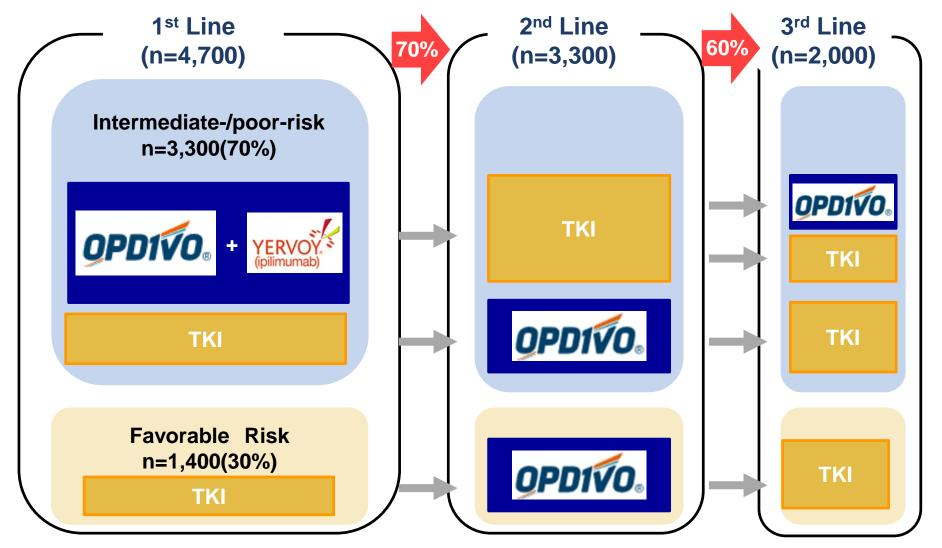
Prescription Ratio in Patients Newly Treated for 3rd Line Gastric Cancer

※ Patients starting 3rd line treatment of gastric cancer within the last 3 months



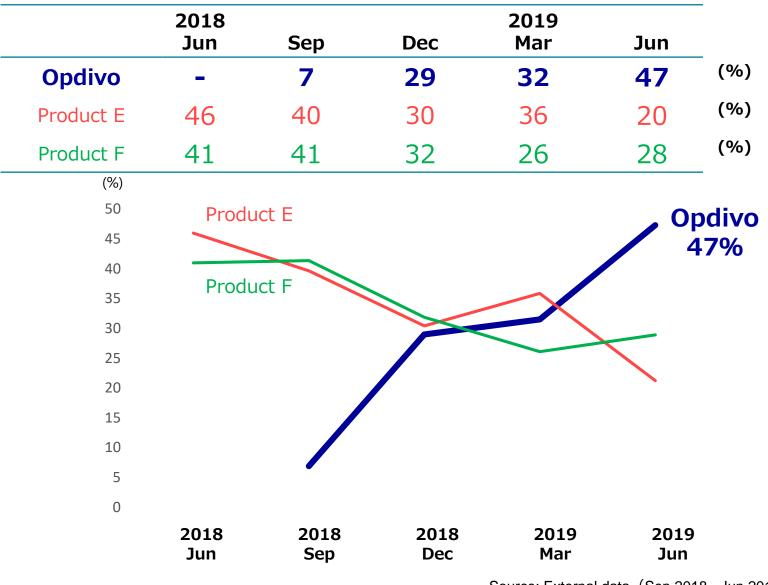
Source: External data (Jul 2017 - Mar 2019: n=190~250)

Annual Drug-treated Patients with Advanced or Metastatic RCC in Japan



Estimation based on internal survey (2018)

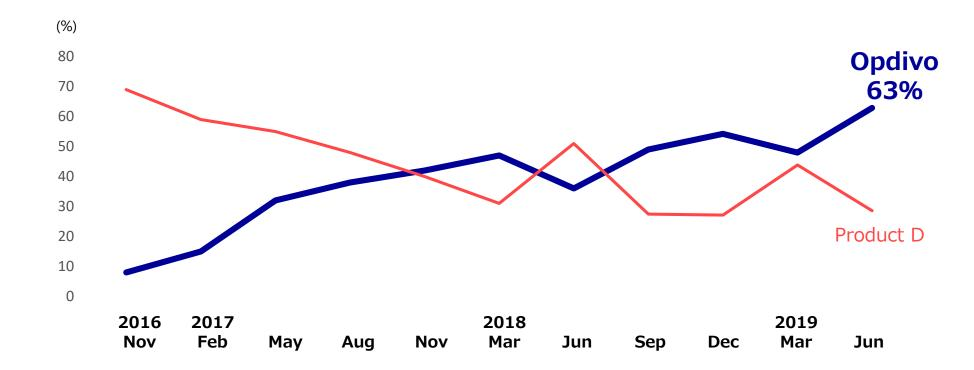
Prescription Ratio in Patients Newly Treated for Advanced or Metastatic 1st Line RCC



Source: External data (Sep 2018 - Jun 2019: n=39~57)

Prescription Ratio in Patients Newly Treated for Advanced or Metastatic 2nd Line RCC

| | 2016 | 2017 | | | | 2018 | | | | 2019 | | _ |
|-----------|------|------|-----|-----|-----|------|-----|-----|-----------|------|-----------|-----|
| | Nov | Feb | May | Aug | Nov | Mar | Jun | Sep | Dec | Mar | Jun | _ |
| Opdivo | 8 | 15 | 32 | 38 | 42 | 47 | 36 | 49 | 54 | 48 | 63 | (%) |
| Product D | 69 | 59 | 55 | 48 | 40 | 31 | 51 | 27 | 27 | 44 | 29 | (%) |



Source: External data (Nov 2016 – Jun 2019 n=32~57)

000 小野薬品工業株式会社

Dedicated to Man's Fight against Disease and Pain