### **Trend of Opdivo**

July 31, 2020



### **Cautionary Notes**

Forecasts and other forward-looking statements included in this document are based on information currently available and certain assumptions that the Company deems reasonable.

Actual performance and other results may differ significantly due to various factors. Such factors include, but are not limited to:

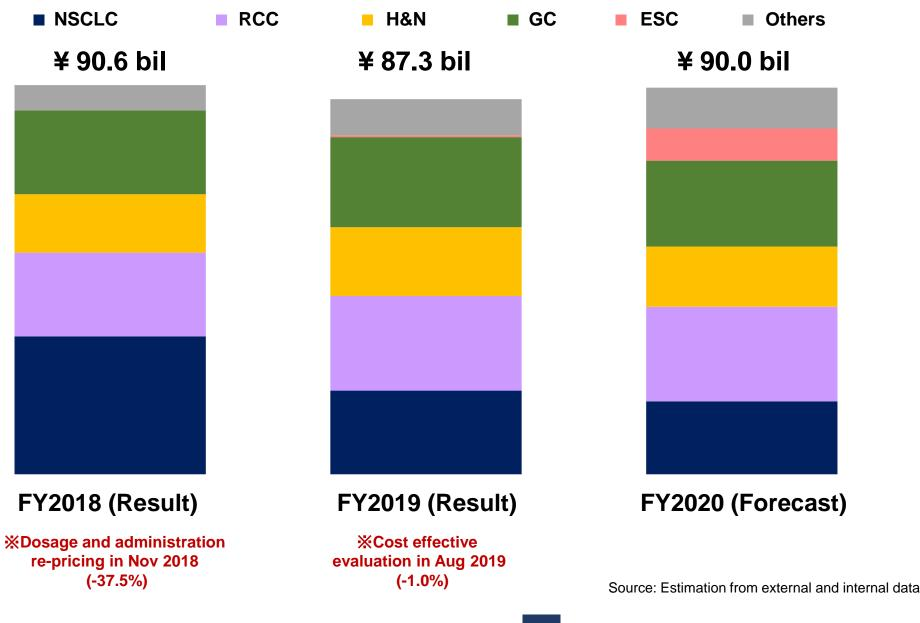
- (*i*) failures in new product development
- (*ii*) changes in general economic conditions due to reform of medical insurance system
- (*iii*) failures in obtaining the expected results due to effects of competing products or generic drugs
- (*iv*) infringements of the Company's intellectual property rights by third parties
- (*v*) stagnation of product supply from the delay in production due to natural disasters, fires and so on
- (vi) onset of new side effect of post-licensure medical product

and, (vii ) currency exchange rate fluctuations and interest rate trend.

Information about pharmaceutical products (including products currently in development) included in this document is not intended to constitute an advertisement of medical advice.

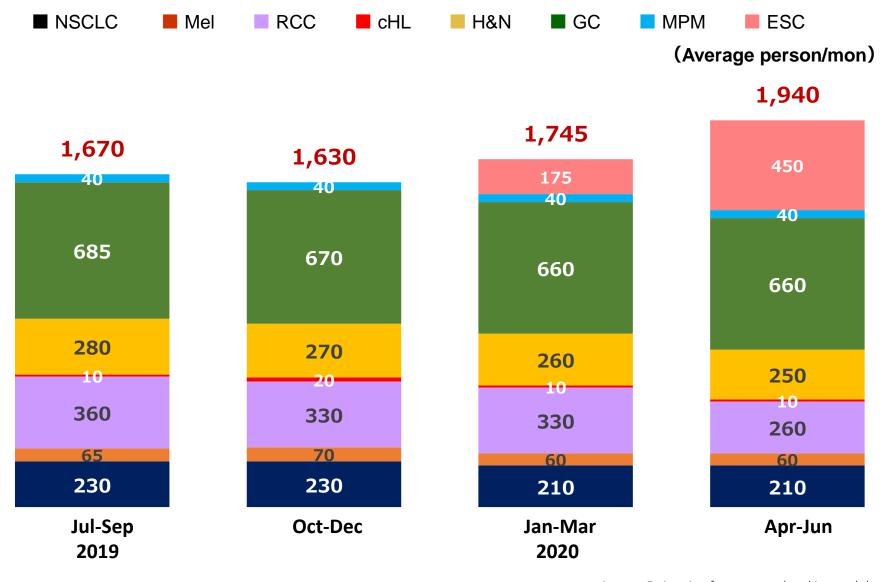


### Sales Trend of Opdivo by Each Cancer



ONO PHARMACEUTICAL CO., LTD. 2/11

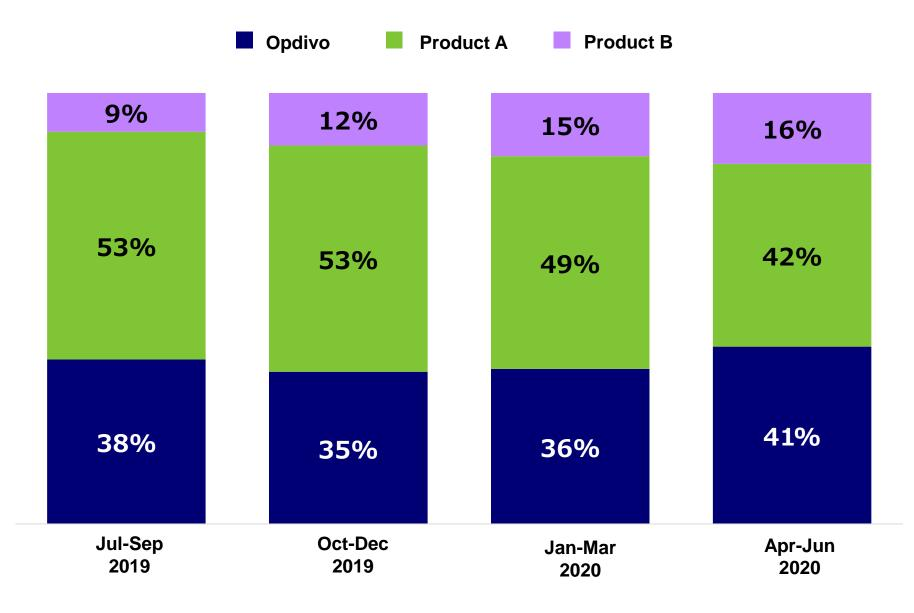
#### Number of Patients Newly Prescribed with Opdivo by Each Cancer (Estimation)



Source: Estimation from external and internal data

ONO PHARMACEUTICAL CO., LTD. 3/11

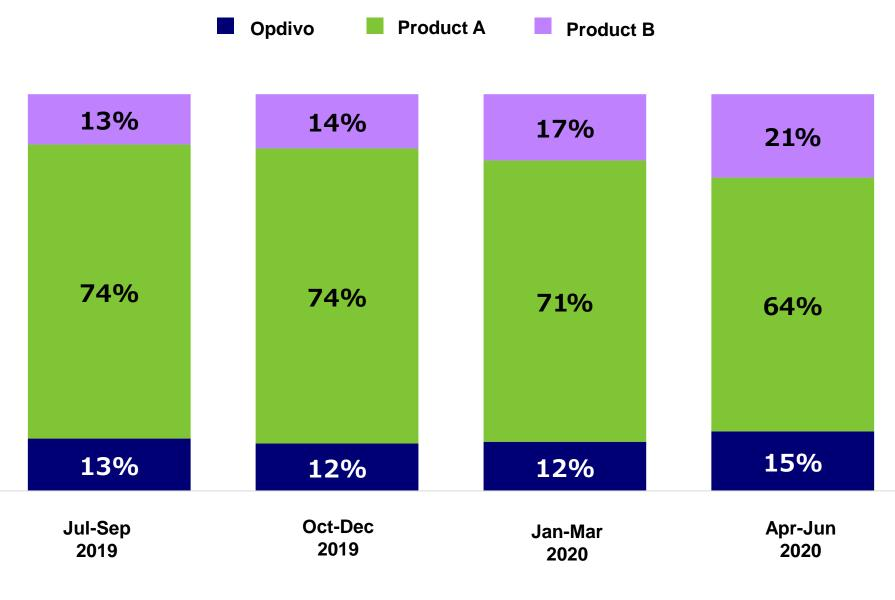
#### Sales Ratio of ICPIs in All Types of Cancer (Estimation)



Source: External data

ONO PHARMACEUTICAL CO.,LTD. 4/11

#### Sales Ratio of ICPIs in NSCLC (Estimation)

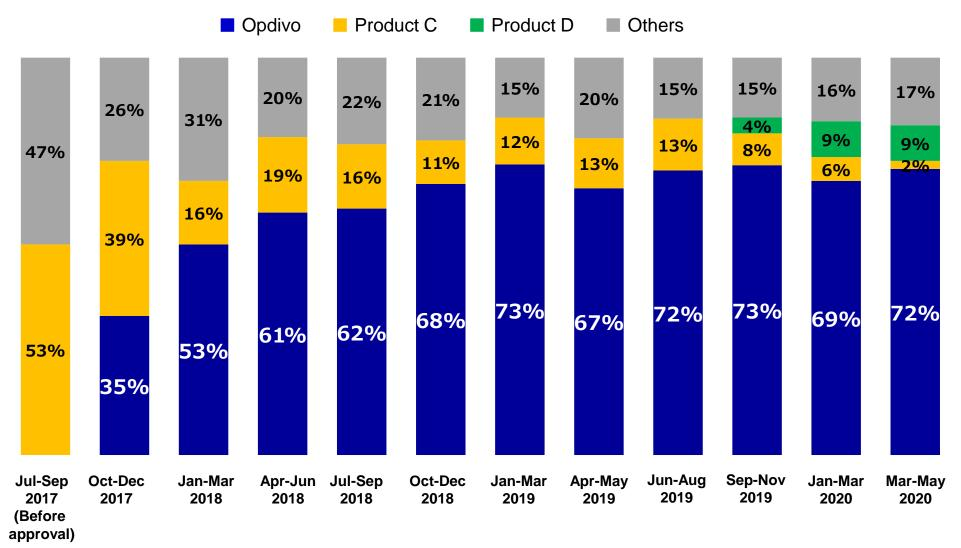


Source: External data

ONO PHARMACEUTICAL CO., LTD. 5/11

#### Prescription Ratio in Patients Newly Treated for 3L GC

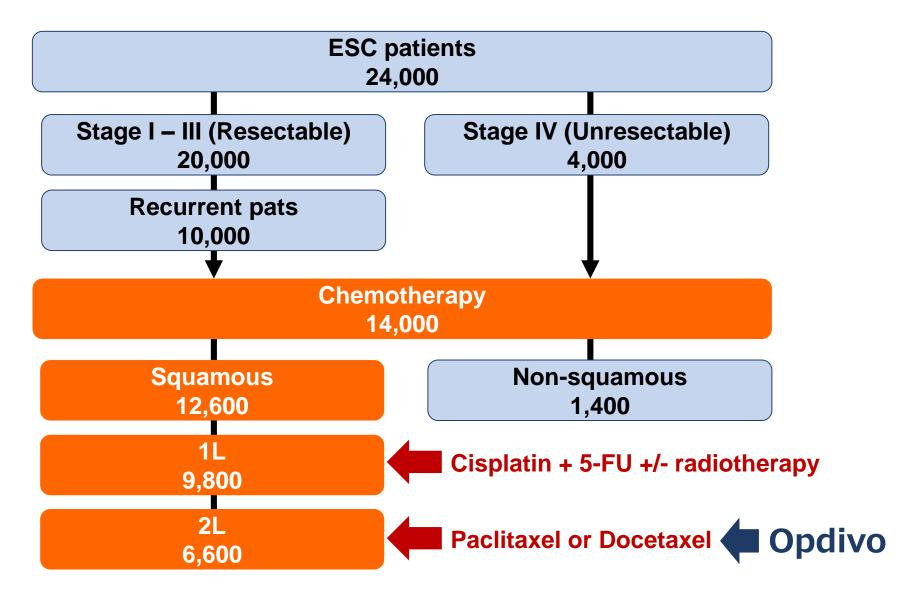
X Patients starting 3L GC within the last 3 months



Source: External data (Jul 2017 – May 2020: n=190~250)

ONO PHARMACEUTICAL CO.,LTD. 6/11

#### Number of ESC patients per year in Japan

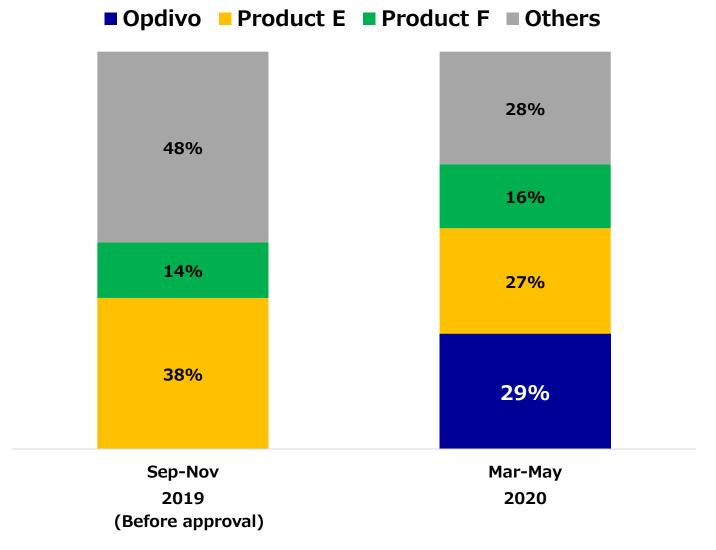


Estimation based on internal survey in 2020

ONO PHARMACEUTICAL CO., LTD. 7/11

## Prescription Ratio in Patients Newly Treated for 2L ESC (Squamous Cell Carcinoma)

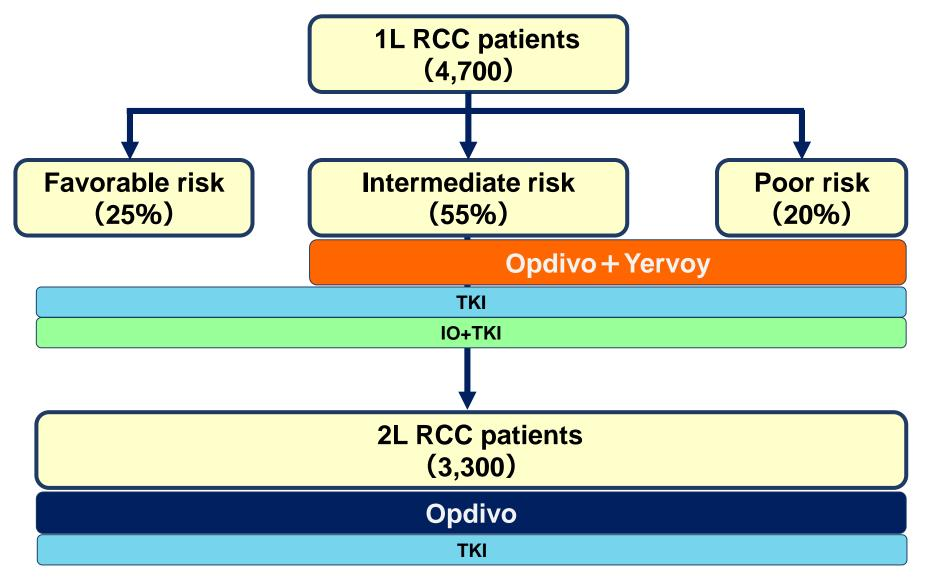
\* Patients starting 2L ESC within the last 3 months



Source: External data (Sep 2019 – May 2020: n=150~158)

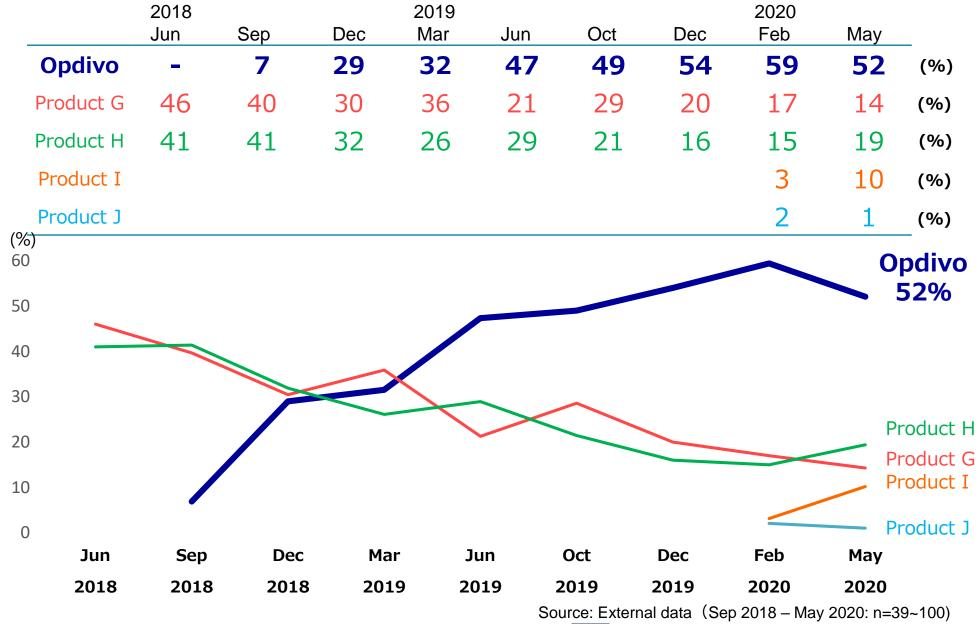
ONO PHARMACEUTICAL CO.,LTD. 8/11

## Number of Patients Treated with Drugs for Advanced or Metastatic RCC per year in Japan



Estimation based on internal survey (2020)

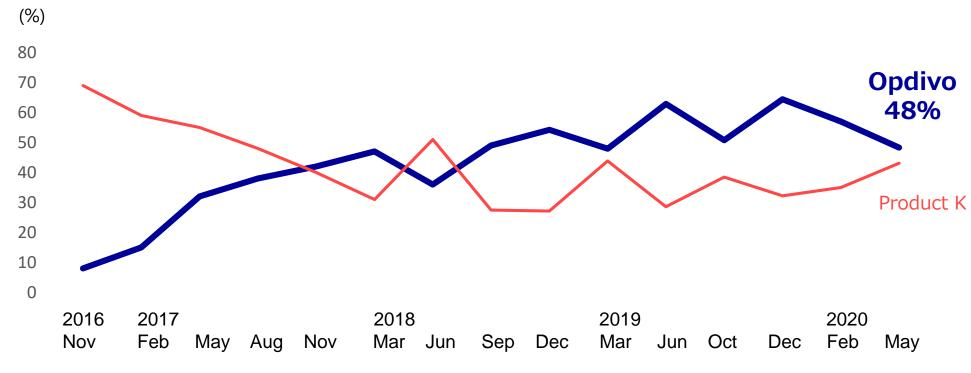
#### **Prescription Ratio in Patients Newly Treated for Advanced or Metastatic 1L RCC**



ONO PHARMACEUTICAL CO., LTD. 10/11

#### **Prescription Ratio in Patients Newly Treated for Advanced or Metastatic 2L RCC**

	2016 2017				2018				2019				2020		
	Nov	Feb	May	Aug	Nov	Mar	Jun	Sep	Dec	Mar	Jun	Oct	Dec	Feb	May
Opdivo	8	15	32	38	42	47	36	<b>49</b>	54	48	63	51	64	57	<b>48</b> (%)
Product K	69	59	55	48	40	31	51	27	27	44	29	38	32	35	43



Source: External data (Nov 2016 - May 2020: n=32~58)

ONO PHARMACEUTICAL CO., LTD. 11/11

# ONO PHARMACEUTICAL CO.,LTD.

Dedicated to Man's Fight against Disease and Pain